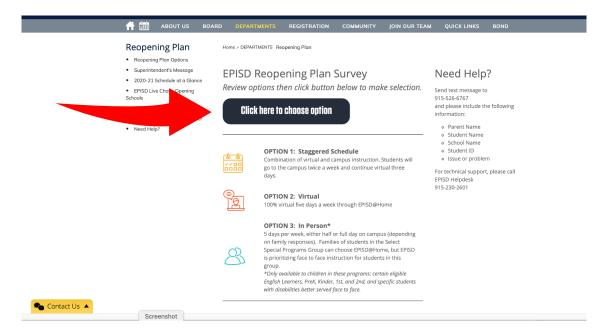
EPISD Reopening Plan Survey- Must Complete before August 3, 2020


Please complete the survey to select your student's learning option. Students who do not have a plan submitted will be placed on the 100% ONLINE/Virtual plan. You will be allowed to change your plan after the first 9 weeks grading period. Please note, all changes are based on room/availability. After you submit your school learning plan survey please register your student at https://www.episd.org/enroll

FOLLOW these steps for completing the online survey:


1. Step 1- Go to https://www.episd.org/reopeningplan



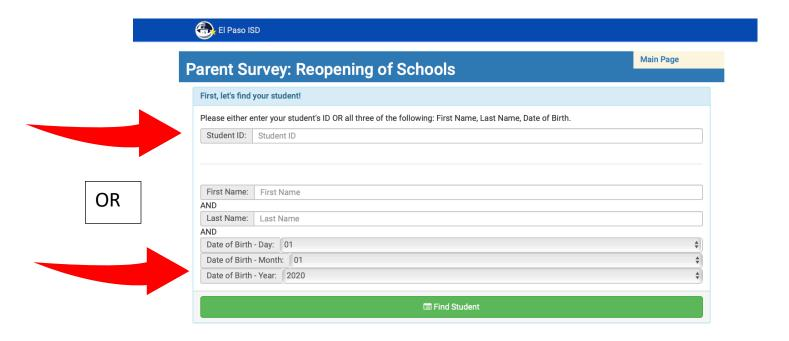
2. STEP 2- Review your options for (Face to Face 2 days/Online 3 days)- Group A/B OR 100% Online/Virtual--Group C



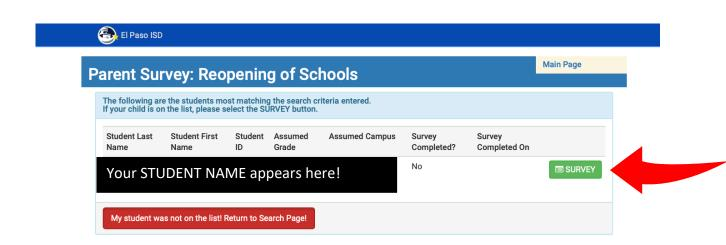




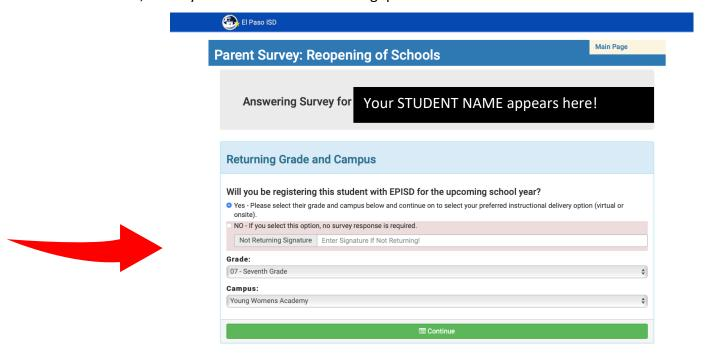
3. Enter your students ID# or if you do not know the ID, enter your student's name and birthday.



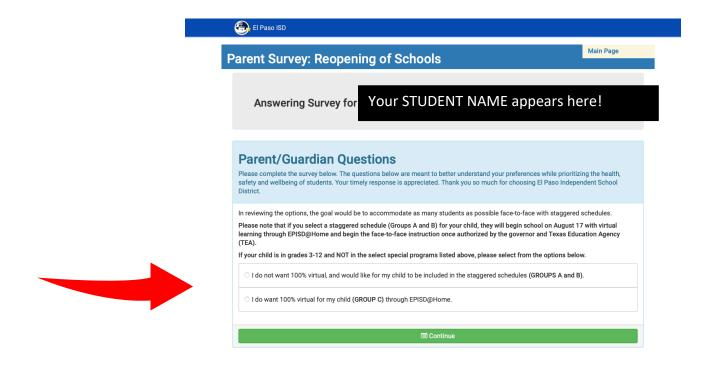
4. Select your student and start the survey!



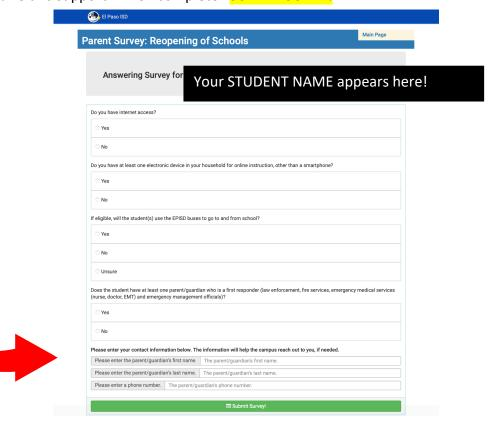
5. The first question is asking if you are returning to EPISD schools- OR if you are leaving our DISTRICT to go to another DISTRICT. Many parents were confused with this question and thought it meant that you are NOT returning to school because you prefer to keep your student at home with VIRTUAL or ONLINE schooling. This question will come up later. We need to know if you are going to come back to ANY EPISD school. If the answer is YES, select yes and follow the remaining questions.



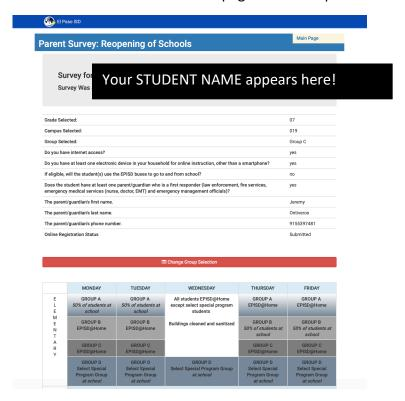
6. Select your schooling option:



7. Answer the following questions so we can ensure you have technology, internet access, if you need transportation and so forth. The last question is for first responders. There may be a chance we can make room for your student if you need them to come everyday (5 days) there is no guarantee, we are looking to see how many families may require this support. When complete...SUBMIT SUVEY!



8. You will see this confirmation page when completed! Thank you!



9. NOW Please register your student: https://www.episd.org/enroll





STEP-BY-STEP ONLINE REGISTRATION

STEP 1 Click on the button to register online STEP 2 Don't have a computer? No problem!*

All of our schools have labs or laptops that you can use to register online. No need to visit the campus unless you need a wifi connection. *Due to COVID-19, our campuses are closed to the public right now. Access to the online registration can be made through a smart phone. If you need assistance, please contact the campus registrar.

STEP 3 Please contact your school if you need help

Click here for school directory

STEP 4 Submit documents.

All required documents: Immunization Record and Proof of Residence (gas, water or electric bill) may be submitted online. Returning students must have proof of residence either uploaded, emailed, or faxed to the campus.

STEP 5 Click here to make an appointment.

Online registration must be completed and all documents uploaded prior to making an appointment. Campus visits will be kept to a minimum and appointments must be made. New students must complete the enrollment process with the registrar prior to making an appointment with the counselor. Returning students do not need to book an appointment with the registrar. Appointments with the counselor only need to be made if you have a particular situation to discuss with the counselor. Elementary Clerks and all counselors will not be on duty until July.

- Going to a different school? If you are requesting a different school, please make sure a transfer is completed.
- New to EPISD? Students new to EPISI Screenshot electronic transfer form.

CLICK TO REGISTER

Links

- * Approved FDA (Regulation)
- Open Enrollment FAQ
- Registration Instructions for Returning Students
- Instrucciones de registro para estudiantes que regresan
- Registration Instructions for New Students
- ° Instrucciones de registro para estudiantes nuevos
- * Responsible Person (Non-Parent Form)
- Transfer Form for Students New to EPISD

Online Registration Instructions

